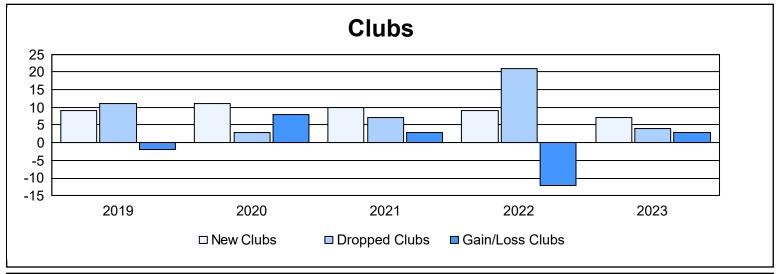
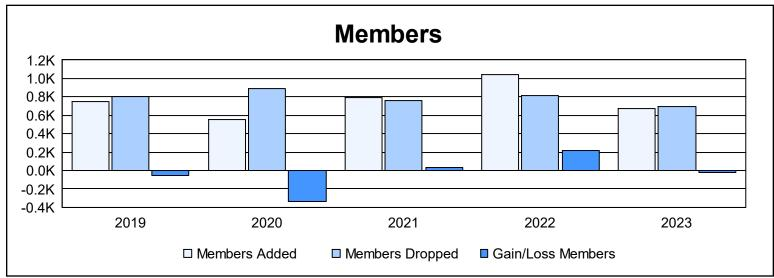
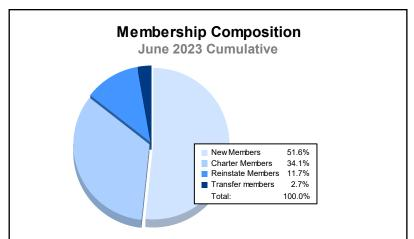
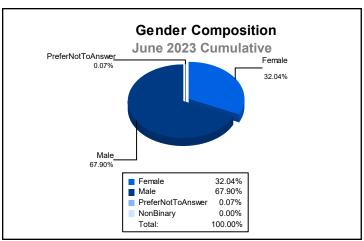
District 321C1 As of June 2023 Cumulative

Year	New Clubs	Dropped Clubs	Gain/ Loss Clubs	New Members	Charter Members	Reinstate Members	Transfer Members	Total Member Added	Total Members Dropped	Gain/ Loss Members
2018-2019	9	11	-2	395	276	69	11	751	804	-53
2019-2020	11	3	8	272	201	67	10	550	892	-342
2020-2021	10	7	3	532	227	28	1	788	759	29
2021-2022	9	21	-12	650	286	94	11	1,041	819	222
2022-2023	7	4	3	348	230	79	18	675	692	-17
Average	9	9	0	439	244	67	10	761	793	-32









MBR0065 Page 2 of 2 3/6/2024 2:33:34PM